D dewhurst

This information is for guidance only and is not intended to form the basis for contract. All dimensions in mm.



Pushbutton

Type US92 Compact 2 Micro

Publication Number PB188/0608

Application

Dewhurst illuminated pushbuttons ensure a bright wide angle view in all lighting conditions. Compact 2 Micro is ideal for use in all types of lifts and similar installations including those which may be exposed to heavy duty or vandalism.

Operation

Operation of the pressel activates a patented switch technology called PushGate[™], a revolutionary magnet switch, having no parts that can fatigue. Illumination of the LED illuminator lights the whole pressel assembly. Standard illumination is by 12V or 24V LED illumination. Single and dual illumination options are available - Single = full brightness, Dual = dim brightness and full brightness.

Installation

The pushbutton is securely held to the back of the faceplate by 2 off M4 x 16LG weldstuds, washers and nuts.

Compact 2 Micro Pushbuttons can be supplied loose, or incorporated into stations with 1.5mm or 2.5mm stainless steel faceplates, with a vertical pitch of 50mm** or 57mm** and horizontal pitch of 60mm. If pushbuttons are supplied loose, spacers are provided to accommodate the differing faceplate thickness.

**Dependant on connector orientation.

Technical details

Weight60grmsMoulded inhigh grade polycarbonateEnvironmental protectionIP54 (frontal presentation)Presselhigh grade polycarbonateLED Current20mA (typically)LED ColoursSingle & dual - red, green, blue, white, yellow. Bi-colour - white/blue & white/redLED Voltage12/24V a.c./d.c. ±15%Various connector options available (AMP-HE14 & MTA100, JST-XH, Camden Screw)

Standards and Codes

Designed to meet the requirements of BS CECC 96400:Pushbutton switches where relevant EN81-1/2.

Rating

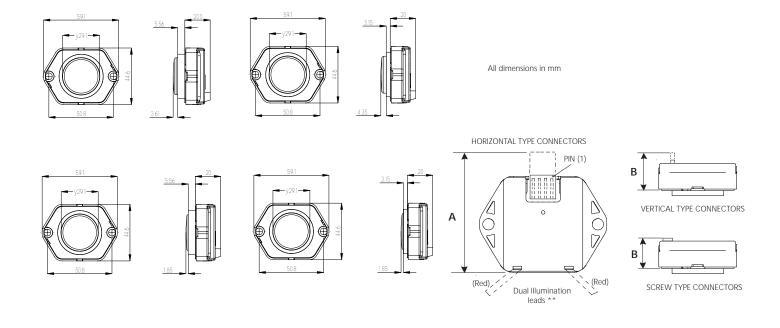
30V d.c. at 50mA max. resistive loads - min. no. of operations : 5 x 10⁶ 24V d.c. at 20mA max. resistive loads - min. no. of operations : 5 x 10⁶ 12V d.c. at 5mA max. resistive loads - min. no. of operations : 5 x 10⁶ Power 2.5 watts (max.) Contact arrangements 1 N/O^{***}

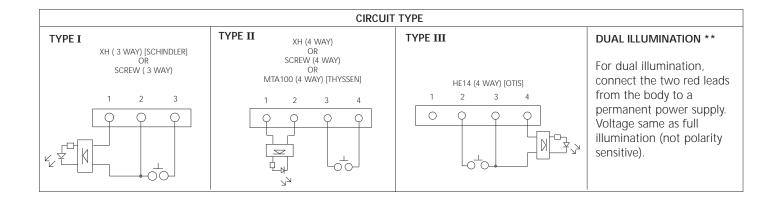
***For other contact arrangements or higher ratings, use either a Compact 2 Pushbutton or a Compact 2 Micro Relay Board (e.g. Alarm, Door Open, Door Closed, etc.). Please refer to PB111/PB137 for Compact 2 and PB140 for the Relay Board.

PushGate^{™*} technology is a patented design of **URASWITCH**

Patent Nos: US PAT nos. 5,523,730; 5,666,096; 5,867,082; 5,990,772; 6,130,593; 6,069,545; 6,023,213; 6,069,552; 6,137,387; 6,262,646 Chinese PAT no. ZL96110385.X Taiwanese PAT No. NI090979 Australian PAT No. 727962 UK Patent Pending.

	Dewhurst plc t +44 (0)20 Contact your local sales office:		info@dewhurst.co.uk	www.dewhurst.co.uk	
Australia	D Australian lift components	t 02 9603 0200	f 02 9603 2700	info@alc.au.com	www.alc.au.com
	D lift material	t 02 9310 4288	f 02 9698 4990	info@liftmaterial.com	www.liftmaterial.com
Canada	D dupar controls	t 519 624 2510	f 519 624 2524	info@dupar.com	www.dupar.com
UK	D LiftStore	t 020 8538 1770	f 020 8538 1771	info@liftstore.com	www.liftstore.com
USA	D the fixture company	t 847 214 3100	f 847 214 2771	info@thefixtureco.com	www.thefixtureco.com





CONNECTOR OPTIONS (ON BUTTON PCB)				CIRCUIT	DIMENSIONS		RECOMMENDED FEMALE CONNECTOR*			
TYPE	ORIENTATION Landing buttons have horizontal connectors	NO. OF PINS	VENDOR PART N°	DEWHURST CODE	VENDOR	ТҮРЕ				
	All other buttons have vertical connectors						A	В	VENDOR PART N ^o	VENDOR
XH	HORIZONTAL	3 WAY	S 3B-XH-A	JST3	JST	I	53	-	NR(0*NR-E6S) or HR(0*HR-65) or NRB(0*NR-D6S) * Insert 3 for 3-way or 4 for 4-way	JST
	(90°)	4 WAY	S 4B-XH-A	JST4		П	53	-		
	VERTICAL	3 WAY	B 3B-XH-A	JST3		Ι	-	23		
	(O°)	4 WAY	B 4B-XH-A	JST4		П	-	23		
HE14	HORIZONTAL	4 WAY 028	0281695-4 0281698-4	AMP4		III	55	-	0281786-4(180°) or	
	VERTICAL	4 VVAY			AMP	III	-	32	0281711-4(90°)	AMP
MTA100	HORIZONTAL	4 WAY	640457-4	MTA4	7 (17)	П	54	-	640442-4(END) or	AIVIP
	VERTICAL	4 10/41	640456-4			П	-	30	640622-4 (THROUGH)	
SCREW	HORIZONTAL	4 WAY	CBT0305/4	SCR4	CAMDEN	П	_	18	N/A	N/A
		3 WAY		CANDEN	Ι	_	10	IN/A	N/A	

*Other connector part numbers are available for different arrangements and cable sizes.

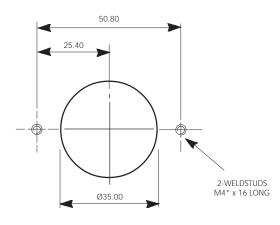
PART NUMBER ORDERING

Example US92C2M - SS / SCR4-R-24L =

STYLE = US92 FINISH = Stainless Steel finish PCB = SCR4 connector 24V LED's Red Single illumination

PRESSEL						
	STYLE		FINISH			
	C2M	-				
94	= US92 Pushbutton		SS = Stainless Steel			

	PCB						
	CONNECTOR TYPE	LEGEND COLOUR	INDICATION				
/							
	SCR4 SCR3 JST4 JST3 AMP4 MTA4	R = Red G = Green B = Blue W = white Y = Yellow W/B = White/Blue W/R = White/Red					



US92 Compact 2 Micro Cutout & Stud Positions

	Dewhurst plc t +44 (0)20 Contact your local sales office:		info@dewhurst.co.uk www.dewhurst.co.uk		
Australia	D Australian lift components	t 02 9603 0200	f 02 9603 2700	info@alc.au.com	www.alc.au.com
	D lift material	t 02 9310 4288	f 02 9698 4990	info@liftmaterial.com	www.liftmaterial.com
Canada	D dupar controls	t 519 624 2510	f 519 624 2524	info@dupar.com	www.dupar.com
UK	D LiftStore	t 020 8538 1770	f 020 8538 1771	info@liftstore.com	www.liftstore.com
USA	D the fixture company	t 847 214 3100	f 847 214 2771	info@thefixtureco.com	www.thefixtureco.com