



Pushbutton

Types Compact 2 Micro US95-EN and US96-EN

Publication Number PB164/0508

Application

Dewhurst illuminated legend pushbuttons ensure a bright wide angle view in all lighting conditions and are tactile to aid the visually impaired. Compact 2 Micro is ideal for use in all types of lifts and similar installations including those which may be exposed to heavy duty or vandalism.

The EN pressel range is available in three background colours. Black for call, door open and door close buttons, yellow for alarm and green for the exit floor button in the lift car.

Operation

Operation of the pressel activates a patented switch technology called PushGate^{TM*}, a revolutionary magnet switch, having no parts that can fatigue. Illumination of the LED illuminator produces a halo of light between the pressel and its bezel via the patented hidden recess that encircles the pressel and illuminates the legend. Standard illumination is by 12V or 24V LED illumination. Single and dual illumination options are available - Single = full brightness, Dual = dim brightness and full brightness.

Installation

The pushbutton is securely held to the back of the faceplate by 2 off M4 x 16LG weldstuds, washers and nuts.

Compact 2 Micro Pushbuttons can be supplied loose, or incorporated into stations with 1.5mm or 2.5mm stainless steel faceplates, with a vertical pitch of 50mm** or 57mm** and horizontal pitch of 60mm. If pushbuttons are supplied loose, spacers are provided to accommodate the differing faceplate thickness.

Technical details

Weight 60grms

Moulded in high grade polycarbonate Environmental protection lP54 (frontal presentation)

Pressel plate material anodized aluminium (black, green, yellow)
Pressel plate area US90-EN = 620mm², US91-EN = 707mm²

Button force 5N

LED Current 20mA (typically)

LED Colours Single & dual - red, green, blue, white, yellow. Bi-colour - white/blue & white/red

LED Voltage 12/24V a.c./d.c. ±15%

Various connector options available (AMP-HE14 & MTA100, JST-XH, Camden Screw)

Designed to meet the requirements of BS CECC 96400:Pushbutton switches where relevant, EN81-1/2 and EN81-70.

Rating

30V d.c. at 50mA max. resistive loads - min. no. of operations : 5×10^6 24V d.c. at 20mA max. resistive loads - min. no. of operations : 5×10^6 12V d.c. at 5mA max. resistive loads - min. no. of operations : 5×10^6 Power 2.5 watts (max.)

Contact arrangements 1 N/O***

***For other contact arrangements or higher ratings, use either a Compact 2 Pushbutton or a Compact 2 Micro Relay Board (e.g. Alarm, Door Open, Door Closed, etc.). Please refer to PB163 for Compact 2 and PB140 for the Relay Board.

Marking

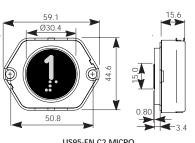
A large range of legends in Helvetica Medium characters and symbols are available, please refer to our website.

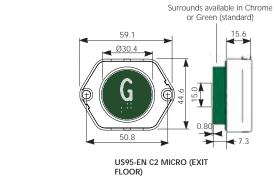
Tactile, Braille legends are formed during the moulding of the pressel body and are in opal 15mm high characters.

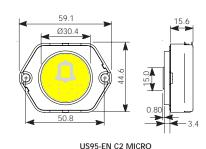
	Dewhurst plc t +44 (0)20 Contact your local sales office:		info@dewhurst.co.uk	www.dewhurst.co.uk	
Australia	A ustralian lift components	t 02 9603 0200	f 02 9603 2700	info@alc.au.com	www.alc.au.com
	D lift material	t 02 9310 4288	f 02 9698 4990	info@liftmaterial.com	www.liftmaterial.com
Canada	D dupar controls	t 519 624 2510	f 519 624 2524	info@dupar.com	www.dupar.com
UK	□ LiftStore	t 020 8538 1770	f 020 8538 1771	info@liftstore.com	www.liftstore.com
USA	D the fixture company	t 847 214 3100	f 847 214 2771	info@thefixtureco.com	www.thefixtureco.com

^{**}Dependant on connector orientation.

Patent Nos: US PAT nos. 5,523,730; 5,666,096; 5,867,082; 5,990,772; 6,130,593; 6,069,545; 6,023,213; 6,069,552; 6,137,387; 6,262,646 Chinese PAT no. ZL96110385.X Taiwanese PAT No. NI090979 Australian PAT No. 727962 UK Patent Pending.

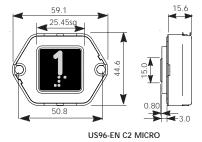


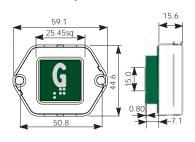




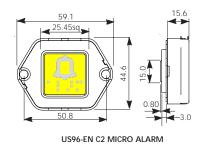
ALARM

US95-EN C2 MICRO

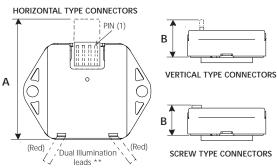


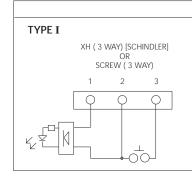


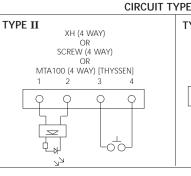
US96-EN C2 MICRO (EXIT FLOOR)

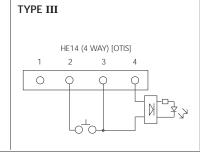












DUAL ILLUMINATION ** For dual illumination,

connect the two red leads from the body to a permanent power supply. Voltage same as full illumination (not polarity sensitive).

CONNECTOR OPTIONS (ON BUTTON PCB)						DIMENSIONS RECOMMENDED FEMALE CONNECTOR*		ONNECTOR*		
TYPE	ORIENTATION Landing buttons have horizontal connectors	NO. OF PINS	VENDOR PART Nº	DEWHURST CODE	VENDOR	TYPE				
	All other buttons have vertical connectors						Α	В	VENDOR PART N°	VENDOR
ХН	HORIZONTAL	3 WAY	S 3B-XH-A	JST3		I	53	-	NR(0*NR-E6S) or HR(0*HR-65) or NRB(0*NR-D6S) * Insert 3 for 3-way	
	(90°)	4 WAY	S 4B-XH-A	JST4	JST	II	53	-		JST
	VERTICAL	3 WAY	B 3B-XH-A	JST3	331	I	-	23		
	(O°)	4 WAY	B 4B-XH-A	JST4		II	-	23	or 4 for 4-way	
HE14	HORIZONTAL	4 WAY	0281695-4	AMP4		III	55	_	0281786-4(180°) or	
HE14	VERTICAL	4 VVAI	0281698-4	AIVIF4	AMP	III	-	32	0281711-4(90°)	AMP
MTA100	HORIZONTAL	4 WAY	640457-4	MTA4		II	54	-	640442-4(END) or	Aivii
IVITATOO	VERTICAL	7 7771	640456-4			II	-	30	640622-4 (THROUGH)	
SCREW	HORIZONTAL		SCR4	CAMDEN	II	_	18	N/A	N/A	
		3 WAY	CBT0305/3	SCR3	CAMIDEN	I	_	10	IV/A	IVA

^{*}Other connector part numbers are available for different arrangements and cable sizes.

PART NUMBER ORDERING

Example

US91-15C2M - BA / SCR4-R-24L =

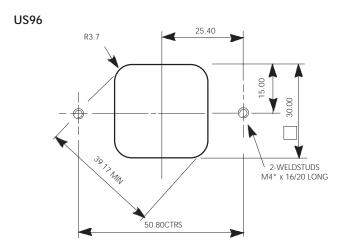
STYLE = Round, tactile and Braille FINISH = Black Anodised finish PCB = SCR4 connector 24V LED's Red Single illumination

		STYLE		FINISH		
		C2M - EN	_			
	95	= Round, tactile & Braille		BA = Black Anodised		
	96	= Square, tactile & Braille		GA = Green Anodised		
				YA = Yellow Anodised		
tion						

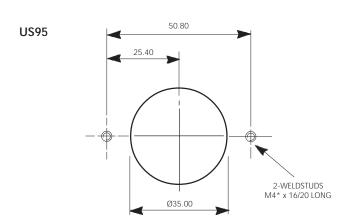
PRESSEL

PCB						
CONNECTOR TYPE	LEGEND COLOUR	INDICATION				
SCR4 SCR3 JST4 JST3 AMP4 MTA4	R = Red G = Green B = Blue W = White Y = Yellow W/B = White/Blue W/R = White/Re					

Cutouts and stud positions



2-WELDSTUDS
M4 X 16 LONG FOR COMPACT 2 MICRO
PUSHBUTTONS



	Dewhurst plc t +44 (0)20 Contact your local sales office:		1 (0)20 8572 5986	info@dewhurst.co.uk	www.dewhurst.co.uk
Australia	▶ Australian lift components	t 02 9603 0200	f 02 9603 2700	info@alc.au.com	www.alc.au.com
	D lift material	t 02 9310 4288	f 02 9698 4990	info@liftmaterial.com	www.liftmaterial.com
Canada	D dupar controls	t 519 624 2510	f 519 624 2524	info@dupar.com	www.dupar.com
UK	□ LiftStore	t 020 8538 1770	f 020 8538 1771	info@liftstore.com	www.liftstore.com
USA	D the fixture company	t 847 214 3100	f 847 214 2771	info@thefixtureco.com	www.thefixtureco.com